

# iSwitch 602

### 4K 6X2 HDMI 2.0 HDBT Matrix Switcher

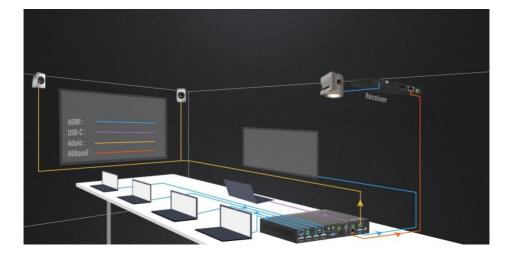




### **All Rights Reserved**

Version: V1.0

www.infobitav.com info@infobitav.com



# <i>infobit

#### **1. Product Introduction**

Thanks for choosing the 6x2 multi-format presentation matrix switcher! The matrix switcher simplifies meeting room and presentation space system integration by providing four HDMI inputs, one VGA input, one USB-C input, one HDBT output and one HDMI output. It also provides two audio inputs for audio embedding and two audio outputs for audio de-embedding.

The matrix switcher supports resolution up to 4K@60Hz@4:4:4, HDR. The HDBT technology allows HDMI signals to be transmitted up to 70m over a CATx cable while ensuring very high, original image quality. It is designed for using with the receiver iSwitch 602R.

The matrix switcher supports auto switching based on 5V or TMDS activity signals sensing. It also allows users to control system functionality via Web GUI, RS232, IR and CEC.

#### 1.1 Features

- 6x2 18G HDMI presentation switcher with matrix outputs.
- HDMI V2.0 and HDCP 2.2 compliant. Video resolution up to 4K@60Hz 4:4:4, HDR.
- Supports auto switching.
- HDMI signals transmission up to 40m at 4K and 70m at 1080p on HDBT output.
- The HDBT output supports 24V PoC for receiver.
- USB-C input supports resolution up to 4K@60Hz 4:2:0.
- Provides two audio inputs for audio embedding and two audio outputs for audio deembedding.
- Supports audio output volume control.
- Supports EDID management.
- Supports downscaling on HDBT output and upscaling on HDMI output.
- Controllable via RS232 local and pass-through, IR local and pass-through, TCP/IP, CEC and front panel.



## 2. Specification

Video Input(4) HDMI, (1) VGA, (1) USB-CVideo Input Connector(4) Type-A female HDMI, (1) 15-pin female VGA, (1) USB-CHDMI: Up to 4K@60Hz 4:4:4, HDRVideo input Video ResolutionVGA: Up to 1920x1200@60HzVideo OutputUSB-C: Up to 4K@60Hz 4:2:0Video Output(1) HDBT, (1) HDMIVideo Output Connector(1) RJ45, (1) Type-A Female HDMIVideo output Video ResolutionHDMI: Up to 4K@60Hz 4:4:4, HDRVideo output Connector(1) RJ45, (1) Type-A Female HDMIVideo output Video ResolutionHDMI: Up to 4K@60Hz 4:2:0Audio Input(1) AUDIO (VGA), (2) LINE 1&2Audio Input(1) AUDIO (VGA), (2) LINE 1&2		
Video Input Connector(4) Type-A female HDMI, (1) 15-pin female VGA, (1) USB-CVideo input Video ResolutionHDMI: Up to 4K@60Hz 4:4:4, HDRVGA: Up to 1920x1200@60HzUSB-C: Up to 1920x1200@60HzVideo OutputUSB-C: Up to 4K@60Hz 4:2:0Video Output(1) HDBT, (1) HDMIVideo Output Connector(1) RJ45, (1) Type-A Female HDMIVideo output Video ResolutionHDMI: Up to 4K@60Hz 4:4:4, HDRVideo output Video ResolutionHDMI: Up to 4K@60Hz 4:2:0Audio Input(1) AUDIO (VGA), (2) LINE 1&2		
Video input Video Resolution     VGA: Up to 1920x1200@60Hz       USB-C: Up to 4K@60Hz 4:2:0       Video Output       Video Output       Video Output       Video Output       Video Output       Video Output       Video Output Connector       Video output Video Resolution       HDMI: Up to 4K@60Hz 4:4:4, HDR       HDBT: Up to 4K@60Hz 4:2:0       Audio Input       Audio Input       (1) AUDIO (VGA), (2) LINE 1&2		
USB-C: Up to 4K@60Hz 4:2:0       Video Output     (1) HDBT, (1) HDMI       Video Output Connector     (1) RJ45, (1) Type-A Female HDMI       Video output Video Resolution     HDMI: Up to 4K@60Hz 4:4:4, HDR       HDBT: Up to 4K@60Hz 4:2:0     HDBT: Up to 4K@60Hz 4:2:0       Audio Input     (1) AUDIO (VGA), (2) LINE 1&2		
Video Output   (1) HDBT, (1) HDMI     Video Output Connector   (1) RJ45, (1) Type-A Female HDMI     Video output Video Resolution   HDMI: Up to 4K@60Hz 4:4:4, HDR     HDBT: Up to 4K@60Hz 4:2:0   HDBT: Up to 4K@60Hz 4:2:0     Audio Input   (1) AUDIO (VGA), (2) LINE 1&2		
Video Output (1) HDBT, (1) HDMI   Video Output Connector (1) RJ45, (1) Type-A Female HDMI   Video output Video Resolution HDMI: Up to 4K@60Hz 4:4:4, HDR   HDBT: Up to 4K@60Hz 4:2:0   Audio Input (1) AUDIO (VGA), (2) LINE 1&2		
Video Output Connector   (1) RJ45, (1) Type-A Female HDMI     Video output Video Resolution   HDMI: Up to 4K@60Hz 4:4:4, HDR     HDBT: Up to 4K@60Hz 4:2:0     Audio Input   (1) AUDIO (VGA), (2) LINE 1&2		
Video output Video Resolution   HDMI: Up to 4K@60Hz 4:4:4, HDR     HDBT: Up to 4K@60Hz 4:2:0     Audio Input     Audio Input     (1) AUDIO (VGA), (2) LINE 1&2		
Video output Video Resolution HDBT: Up to 4K@60Hz 4:2:0   Audio Input (1) AUDIO (VGA), (2) LINE 1&2		
Audio Input     (1) AUDIO (VGA), (2) LINE 1&2		
Audio Input (1) AUDIO (VGA), (2) LINE 1&2		
Audio Input Connector   (1) 3.5mm jack, (2) 3-pin terminal blocks		
Frequency Response 20Hz to 20KHz, ±3dB		
Max Input Level 1.0Vrms ± 0.1		
L-R Level Deviation < 0.3dB, 1kHz sine at 0dBFS level (or max level before clipping)		
Input Impedance > 10KΩ		
Audio Output		
Audio Output (2) AUDIO 1&2		
Audio Output Connector (2) 3-pin terminal blocks		
Frequency Response 20Hz to 20kHz, ±3dB		
Max Output Level 2.0 ± 0.1Vrms		
THD+N <pre>&lt; 0.1%, 20Hz to 20kHz bandwidth, 1 kHz sine at 0dBFS level (or max level)</pre>		
SNR > 80dB, 20Hz to 20kHz bandwidth		
Crosstalk Isolation < -70 dB, 10kHz sine at 0dBFS level		
L-R Level Deviation < 0.3 dB, 1kHz sine at 0dBFS level (or max level before clipping)		
Output Load Capability $1k\Omega$ and higher (supports 10x paralleled 10K $\Omega$ loads)		
Noise Level - 75dB		
Control Part		
Control Port (1) TCP/IP, (1) RS232, (1) FIRMWARE, (1) SYSTEM IR, (1) IR IN, (1) IR OUT		
Control Connector (1) IK OUT (1) RJ45, (2) 3-pin terminal blocks, (1) Type-A USB, (3) 3.5mm jacks		
General		

# 4K 6x2 HDMI V2.0 HDBaseT Matrix Switcher

HDMI Version	Up to 2.0
HDCP Version	Up to 2.2
Bandwidth	18Gbps
HDBT Transmission Distance	1080p@60Hz ≤ 230 feet (70 meters), 4K@60Hz ≤ 131 feet (40 meters)
Operation Temperature	-5 to +55°C (+23° to +131°F)
Storage Temperature	-25 to +70°C (-13° to +158°F)
Relative Humidity	10% to 90%, Non-condensing
External Power Supply	Input: AC 100~240V, 50/60Hz; Output: 24V DC 2.71A
Power Consumption	45W (Max)
Dimension (W*H*D)	250mm x 44mm x 220mm
Net Weight	1.7KG

# **<i>**infobit

### 3. Panel Description


#### 3.1 Front Panel



- ① IR: Built-in IR sensor for receiving IR signals from IR remote to control the matrix.
- ② **POWER:** The LED illuminates green when the device is powered on, red when the device is in standby mode.
- ③ INPUTS: Total seven buttons with green LED.
  - HDMI 1 input selector.
  - HDMI 2 input selector.
  - HDMI 3 input selector.
  - HDMI 4 input selector.
  - VGA input selector.
  - USB-C input selector.
  - Auto switching mode selector.
- ④ **OUTPUTS:** Two buttons with blue LED.
  - HDBT output selector.
  - HDMI output selector.
- **5** VOLUME:
  - Press the volume knob in to toggle among **AUDIO 1** and **AUDIO 2** output audio control, and the corresponding LED will illuminate blue.
  - Rotate the knob to increase or decrease the volume of the selected audio.
  - Press and hold the knob at least three seconds to mute/unmute the selected audio.

# <i>infobit

#### 3.2 Rear Panel



- ① INPUTS: Total six video inputs and three audio inputs.
  - HDMI 1~4: Connects to HDMI source devices.
  - VGA: Connects to the VGA source. One stereo auxiliary audio input (3.5mm jack) can be embedded in the VGA video.
  - USB-C: Connects to the USB-C source devices.
- ② OUTPUTS:
  - HDBT: Connects to the HDBT input of a compatible receiver to extend AV signal, IR and RS232 control signal.
  - HDMI: Connects to the video display device.
- 3 CONTROL:
  - TCP/IP: Connects to a control device (e.g. PC) to control the switcher by GUI.
  - RS232: Connects to the control device (e.g. PC) to control the switcher by sending RS232 commands.
  - FIRMWARE: Type-A USB port for firmware upgrade.
  - SYSTEM IR: Connects to IR receiver to control the switcher by the IR remote.
  - IR IN: Connects to IR receiver for IR pass-through control.
  - IR OUT: Connects to IR emitter for IR pass-through control.
- ④ AUDIO IN:
  - LINE 1: Connects to audio source device for audio embedding.
  - LINE 2: Connects to audio source device for audio embedding.
- **6** AUDIO OUT:
  - AUDIO 1: Connects to audio playback device for audio de-embedding. The audio output can be de-embedded from the HDBT or HDMI output selected via RS232 command. It's de-embedded from HDBT output by default.

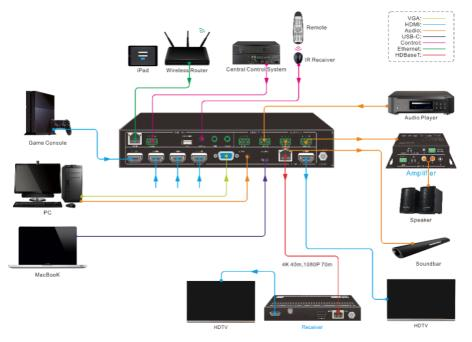
#### 4K 6x2 HDMI V2.0 HDBaseT Matrix Switcher

# <i>infobit

- AUDIO 2: Connects to audio playback device for audio de-embedding. The audio output can be de-embedded from the HDBT or HDMI output selected via RS232 command. It's de-embedded from HDMI output by default.
- (6) DC 24V: DC connector for the power adapter connection.



### 4. System Connection



CONTACT US www.infobitav.com info@infobitav.com